ICE 600 HYDRAULIC POWERPACK



: Parker PV140+PV180

: 670 l/min

: 350 bar

: Cat C15

: 403 kW



GENERAL

Type Build

DIMENSIONS

Weight Length Width Height

SUITABLE FOR

DOP 1515, 1815, 2320, 250

MAIN PUMP

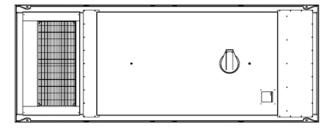
Type Max. flow Max. pressure

DIESEL ENGINE

Type Power

VOLUME

Hydraulic oil tank	: 1200 liter
Diesel oil tank	: 650 liter



: ICE 600

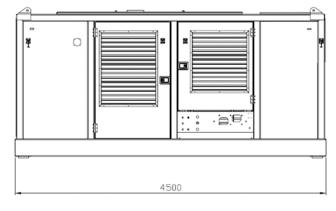
: 7600 kg

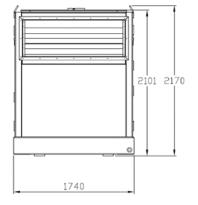
: 4500 mm

: 1740 mm

: 2250 mm

: 2015





WWW.DREDGEPUMPSOLUTIONS.COM

All of the information given in this spec sheet is believed to be accurate; however, DPS assumes no responsibility for any errors. DPS specifically disclaims any and all liability for any claims or damages that may result from providing the information contained on this sheet. All specifications are subject to change without notice.